

# **Industrial Batch Ovens**



Model: EWT06FH

# **Enhanced Duty Walk-In Oven**

LEWCO Enhanced-Duty Batch Ovens are designed for critical applications, such as those in the advanced materials and aerospace industries. These models offer all of the same construction features as the Normal-Duty ovens; however the performance is "enhanced" by adding additional heat capacity and larger circulation fans. Enhanced-Duty ovens also guarantee a temperature uniformity of at least +/- 10°F. The EWT series features a top mounted heater box, which creates a smaller footprint and permits pass-through processing with optional rear doors. Each unit is fully assembled, wired, and tested prior to shipment. All LEWCO ovens are manufactured to meet the requirements of NFPA 86.

## **Operating Temperature**

• 200°F -650°F (93°C -343°C)

## **Heating Source & Capacity**

- Direct fired natural gas, modulating burner with direct coupled, digital actuated control valve provides visual indication of valve position.
- High turndown ratio allows rapid heat-up and tight temperature control
- · Low CO and NOX emissions
- . F.M. compliant fuel train

## **Airflow Pattern**

 Horizontal Airflow: Hot air is supplied from one of the side wall and pulled across horizontally to the opposite side wall.

## **General Construction**

- 16 ga. aluminized steel interior
- 18 ga. cold rolled steel exterior
- Heat loss is minimized by a unique wall design featuring a welded inner shell and a completely isolated outer frame and covers.

### **Finish**

- Blue or gray alkyd enamel
- Optional: Premium finish for corrosive environments

## **Doors**

- Heavy-duty doors on an isolated door frame minimize heat loss.
   Wire core gaskets create a tight seal for efficient heating.
- · Explosion venting latches
- Standard: Bi-parting swing doors
- Optional:
  - o Vertical lift guillotine door
  - o Door windows

#### Floor

- Standard: 12 ga. plate floor
- Optional:
  - 12 ga. plate floor with (1) pair inverted angle track
  - 12 ga. plate floor with (1) pair6" wide wheel guides
  - o Insulated (100 p.s.f. max.)
  - Insulated with (1) pair inverted angle track
  - Insulated with (1) pair 6" wide wheel guides
  - o No floor

### Input Voltage

- Standard 480/3/60
- Please consult factory for other available options.

#### **Controls**

- Single set-point temperature controller and redundant high-limit controller
- NEMA 12 enclosure with full voltage lockable disconnect switch
- Circulation fan(s) include air proving circuits that are electrically interlocked with the heating circuit.
- Controls are wired to NFPA 70 and 79 electrical standards, and meet the requirements of NFPA 86, Class B ovens.
- · Optional:
  - o Door Switch
  - o Batch Timer
  - o Ramp/ Soak controller
  - o Data logger/ chart recorder
  - o Zero speed switch for fans
  - o Composite curing controls

### **Quality Assurance**

- Each unit comes complete with a

   (1) year warranty and is fully assembled, wired, and tested prior to shipment.
- Unit manufactured under ISO 9001 Quality Certified System.

Phone: 419.502.2780 Fax: 419.625.1247

ovensales@lewcoinc.com









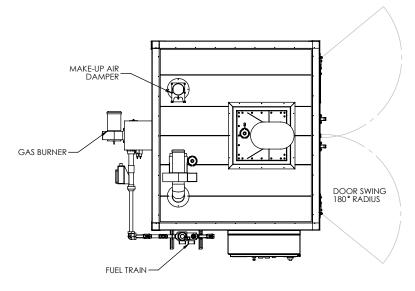
# **Industrial Batch Ovens**

Mo	40		$\Lambda I \Box$		4	ᄄᄔ	
IVIU	ue	Ι.	VV I	ıv	O	ГГ	П

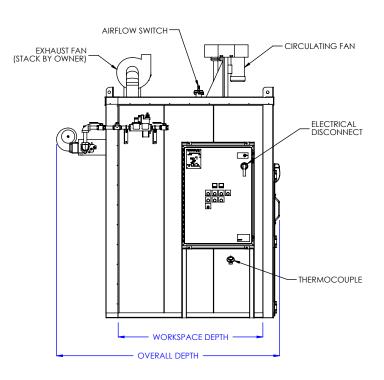
Model (NFPA Class B)		Overal nensic "D		Door Swing Radius		orkspa mensio "D		Workspace Volume (cubic ft.)	Burner (BTU/ Hr)	Circulating Fan(s) (CFM)	Motor(s) (HP)	Air Changes per Minute	Exhaust Fan Capacity (CFM)	Exhaust Motor (HP)	Solvents per Batch (Gals.)	Ships Fully Assembled
EWT06FH-48-48-60*	81	81	174	24"	48	48	60	80	200,000	3,500	3	43.75	250	1/4	0	No
EWT06FH-48-48-72*	83	83	186	24"	48	48	72	96	200,000	4,000	3	41.67	250	1/4	0	No
EWT06FH-48-48-96	85	85	211	24"	48	48	96	128	200,000	5,500	3	42.97	250	1/4	0	No
EWT06FH-48-72-72*	85	85	190	24"	48	72	72	144	200,000	6,000	3	41.67	250	1/4	0	No
EWT06FH-48-72-96	89	89	218	24"	48	72	96	192	200,000	8,000	5	41.67	250	1/4	0	No
EWT06FH-48-96-72	89	89	194	24"	48	96	72	192	200,000	8,000	5	41.67	250	1/4	0	No
EWT06FH-48-96-96	93	93	220	24"	48	96	96	256	400,000	12,000	7 1/2	46.88	250	1/4	0	No
EWT06FH-60-60-60*	97	97	175	30"	60	60	60	125	200,000	5,000	3	40.00	250	1/4	0	No
EWT06FH-60-60-72*	97	97	190	30"	60	60	72	150	200,000	6,000	3	40.00	250	1/4	0	No
EWT06FH-60-60-96	101	101	218	30"	60	60	96	200	400,000	8,000	5	40.00	250	1/4	0	No
EWT06FH-60-72-72*	99	99	194	30"	60	72	72	180	200,000	8,000	5	44.44	250	1/4	0	No
EWT06FH-60-72-96	103	103	220	30"	60	72	96	240	400,000	10,000	7 1/2	41.67	250	1/4	0	No
EWT06FH-60-96-96	109	109	220	30"	60	96	96	320	400,000	14,000	10	43.75	250	1/4	0	No
EWT06FH-72-72-72*	113	113	196	36"	72	72	72	216	400,000	9,000	7 1/2	41.67	250	1/4	0	No
EWT06FH-72-72-96	121	121	220	36"	72	72	96	288	400,000	12,000	7 1/2	41.67	250	1/4	0	No
EWT06FH-72-96-96	125	125	225	36"	72	96	96	384	400,000	16,000	10	41.67	250	1/4	0	No
EWT06FH-72-120-96	129	129	227	36"	72	120	96	480	400,000	20,000	15	41.67	250	1/4	0	No

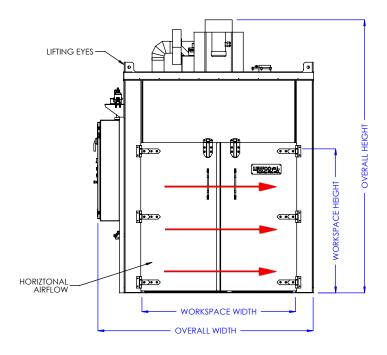
Model (NFPA Class A)	Dir	Overal mensic	ons	Door Swing	Dir	orkspa nensio	ns	Workspace Volume	Burner (BTU/ Hr)	Circulating Fan(s) (CFM)	Motor(s) (HP)	Air Changes per Minute	Exhaust Fan Capacity	Exhaust Motor	Solvents per Batch	Ships Fully Assembled
	"W	"D	"H	Radius	"W	"D	"H	(cubic ft.)	(2.13/111)	(27.11)	` ′		(CFM)	(HP)	(Gals.)	
EWT06FH-48-48-60*	81	61	174	24"	48	48	60	80	200,000	3,500	3	43.75	250	1/4	0.04	No
EWT06FH-48-48-72*	83	61	186	24"	48	48	72	96	200,000	4,000	3	41.67	250	1/4	0.04	No
EWT06FH-48-48-96	85	61	211	24"	48	48	96	128	200,000	5,500	3	42.97	250	1/4	0.04	No
EWT06FH-48-72-72*	85	85	190	24"	48	72	72	144	200,000	6,000	3	41.67	250	1/4	0.04	No
EWT06FH-48-72-96	89	85	218	24"	48	72	96	192	200,000	8,000	5	41.67	250	1/4	0.04	No
EWT06FH-48-96-72	89	109	194	24"	48	96	72	192	200,000	8,000	5	41.67	250	1/4	0.04	No
EWT06FH-48-96-96	93	109	220	24"	48	96	96	256	400,000	12,000	7 1/2	46.88	500	1	0.04	No
EWT06FH-60-60-60*	97	73	175	30"	60	60	60	125	200,000	5,000	3	40.00	250	1/4	0.04	No
EWT06FH-60-60-72*	97	73	190	30"	60	60	72	150	200,000	6,000	3	40.00	250	1/4	0.04	No
EWT06FH-60-60-96	101	73	218	30"	60	60	96	200	400,000	8,000	5	40.00	500	1	0.04	No
EWT06FH-60-72-72*	99	85	194	30"	60	72	72	180	200,000	8,000	5	44.44	250	1/4	0.04	No
EWT06FH-60-72-96	103	85	220	30"	60	72	96	240	400,000	10,000	7 1/2	41.67	500	1	0.04	No
EWT06FH-60-96-96	109	109	220	30"	60	96	96	320	400,000	14,000	10	43.75	500	1	0.07	No
EWT06FH-72-72-72*	113	85	196	36"	72	72	72	216	400,000	9,000	7 1/2	41.67	500	1	0.04	No
EWT06FH-72-72-96	121	85	220	36"	72	72	96	288	400,000	12,000	7 1/2	41.67	500	1	0.04	No
EWT06FH-72-96-96	125	109	225	36"	72	96	96	384	400,000	16,000	10	41.67	500	1	0.07	No
EWT06FH-72-120-96	129	133	227	36"	72	120	96	480	400,000	20,000	15	41.67	500	1	0.07	No

<sup>\*</sup> Indicates Configuration Style #1. Refer to drawings on page 3 of 4



#### **PLAN VIEW**





**LEFT SIDE ELEVATION** 

#### FRONT ELEVATION

MODEL: EWT06FH

DESCRIPTION: ENHANCED DUTY WALK-IN OVEN, TOP MOUNT HEATER, 650°F, FUEL-FIRED, HORIZONTAL AIRFLOW

WARNING: OVENS PROCESSING FLAMMABLE VOLATILES OR COMBUSTIBLE MATERIALS ARE CLASSIFIED BY NFPA 86 AS "CLASS A" OVENS AND REQUIRE SPECIFIC SAFETY FEATURES. KNOW THE PROPERTIES OF THE MATERIALS BEING HEATED. EXPLOSION OR FIRE MAY RESULT FROM MISAPPLICATION.

LEWCO, INC. IS COMMITTED TO CONTINUOUS IMPROVEMENT AND RESERVES THE RIGHT TO CHANGE DESIGNS AND SPECIFICATIONS WITHOUT NOTICE.

THIS DRAWING MUST NOT BE COPIED, REPRODUCED OR USED FOR ANY PURPOSE WITHOUT THE WRITTEN CONSENT OF LEWCO, INC. ALL RIGHTS RESERVED.

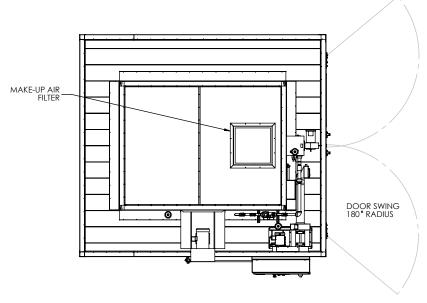
DATE: 10/11/2017

REV. 001

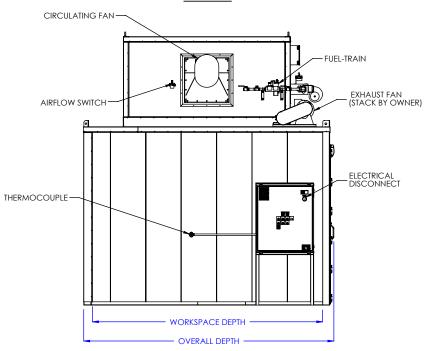
3 of 4

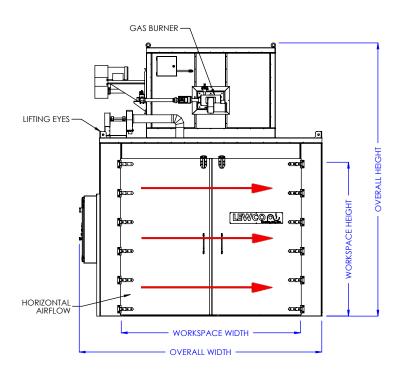
PAGE:

TOG LANE ST. SANDUSKY, OH 44870, U.S.A.



#### **PLAN VIEW**





#### **LEFT SIDE ELEVATION**

#### FRONT ELEVATION

MODEL: EWT06FH

DESCRIPTION: ENHANCED DUTY WALK-IN OVEN, TOP MOUNT HEATER, 650°F, FUEL-FIRED, HORIZONTAL AIRFLOW

WARNING: OVENS PROCESSING FLAMMABLE VOLATILES OR COMBUSTIBLE MATERIALS ARE CLASSIFIED BY NFPA 86 AS "CLASS A" OVENS AND REQUIRE SPECIFIC SAFETY FEATURES. KNOW THE PROPERTIES OF THE MATERIALS BEING HEATED. EXPLOSION OR FIRE MAY RESULT FROM MISAPPLICATION.

LEWCO, INC. IS COMMITTED TO CONTINUOUS IMPROVEMENT AND RESERVES THE RIGHT TO CHANGE DESIGNS AND SPECIFICATIONS WITHOUT NOTICE.

THIS DRAWING MUST NOT BE COPIED, REPRODUCED OR USED FOR ANY PURPOSE WITHOUT THE WRITTEN CONSENT OF LEWCO, INC. ALL RIGHTS RESERVED.

DATE: 7/6/2017

REV. 001

4 of 4

PAGE:

