

# **DRUM & TOTE HEATERS**



Standard Profile

Model: EC06SG2 – 2<sup>nd</sup> Generation Model

# (6) Drum Hot Box, Electric

These models offer a standard, cost-effective solution for melting, viscosity reduction, elevated temperature storage, or general industrial heating applications. Second Generation models are safer than original hot boxes since the electric heating elements are located outside of the workspace chamber. The Standard Profile design features an insulated base with spill containment sump. All models feature our signature all-welded steel, heavyduty construction, and simple, user-friendly controls. This model is not suitable for heating flammable or combustible materials or for installation in electrically hazardous locations. Consult factory for non-standard safety features required for compliance with NFPA 86.

### Capacity

- (6) 55-gallon drums palletized
- 4,050 lbs. per pallet

#### **Operating Temperature**

- 125°F 300°F
- Consult factory for applications below 125°F

# **Construction/ Features**

- Welded, 1/8" steel shell
- · Optional: Stainless steel
- Insulation: 3" x 6# mineral wool
- Heavy duty doors with strap hinges, 3-point latch system, and high-temperature silicone rubber gaskets create a tight seal for efficient heating.
- Interior door release for safety

#### **Spill Containment**

- 144 gallon capacity
- Sump drain 1" NPT

#### **Finish**

- · Blue or gray alkyd enamel
- Optional: Premium finish for corrosive environments.

### **Heat Source & Capacity**

- Electric, low watt density Incoloy® heaters provide years of troublefree service.
- 9 kW

#### **Circulating Fan**

• 2,000 CFM, 1.5 HP TEFC motor

#### **Controls**

- Single set-point temperature controller and redundant high-limit controller.
- NEMA 12 enclosure with full voltage disconnect switch.
- Circulation fan(s) include air proving circuits that are electrically interlocked with the heating circuit.
- Controls are wired to NFPA 70 and 79 electrical standards.
- Optional:
  - Batch Timer
  - o Data Logger
  - o Door Switch

# **Electrical Requirements**

- Voltage: 480/3/60
- Disconnect: 30 amps
- Other voltages available

## **Shipping & Installation**

- Ships completely assembled
- Shipping weight: 3,400 lbs.

#### **Additional Options**

- 5" exhaust vent with damper
- UL or CSA Certification
- Outdoor Service Package: sloped roof, premium finish, and NEMA 3 enclosure.
- Custom sizes and features available. Please consult a LEWCO Applications Engineer for more information.

#### **Quality Assurance**

- Manufactured under an ISO 9001 Certified Quality System
- Each unit comes complete with a (3) year warranty and is fully assembled, wired, and tested prior to shipment.

Phone: 419.502.2780 Fax: 419.625.1247

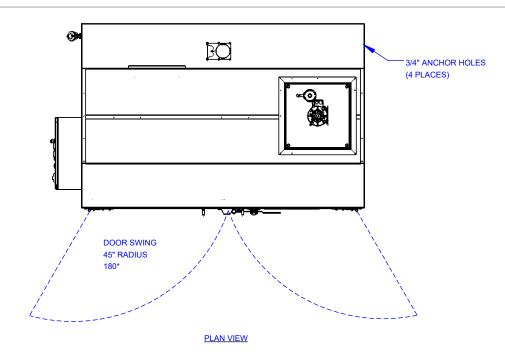
ovensales@lewcoinc.com

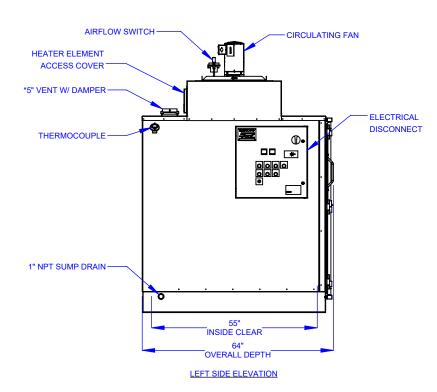


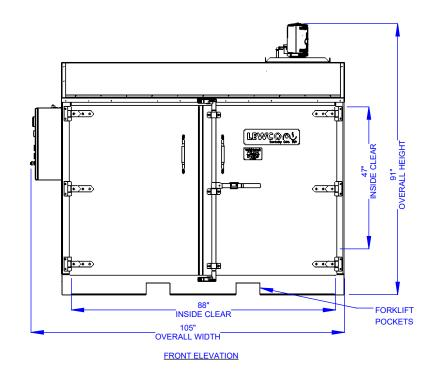




#### \* INDICATES OPTIONAL FEATURE







MODEL: EC06SG2

DESCRIPTION: ELECTRIC HEATING CABINET, 6 DRUM, STANDARD

LEWCO, INC. IS COMMITTED TO CONTINUOUS IMPROVEMENT AND RESERVES THE RIGHT TO CHANGE DESIGNS AND SPECIFICATIONS WITHOUT NOTICE.

THIS DRAWING MUST NOT BE COPIED, REPRODUCED OR USED FOR ANY PURPOSE WITHOUT THE WRITTEN CONSENT OF LEWCO, INC. ALL RIGHTS RESERVED.

